

## QUICK START ASSEMBLY GUIDE

For full instructions, operation & troubleshooting visit www.theaquariumsolution.com/clarisea-setup



000000





Patented GB 2552008



For full video assembly instructions, operation, tips & troubleshooting visit www.theaquariumsolution.com/clarisea-setup






















Remove the inlet pipe then stand on a flat level surface before tightening up the screws.

23



























For full video assembly instructions, operation, tips & troubleshooting visit www.theaquariumsolution.com/clarisea-setup



 $For full \ video \ assembly \ instructions, operation, tips \ \& \ troubleshooting \ visit \ \textbf{www.theaquariumsolution.com/clarisea-setup}$ 

## Optional clean roll positioning

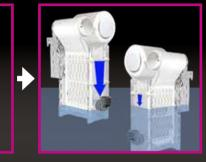









Greater height above sump water level gives higher head pressure and longer fleece life.



Higher flow rates will result in reduced fleece life.



For full video assembly instructions, operation, tips & troubleshooting visit www.theaquariumsolution.com/clarisea-setup

## FOLLOW US FOR INSPIRATION!

f fb.com/theaquariumsolution TheAquariumSoln



www.theaquariumsolution.com —